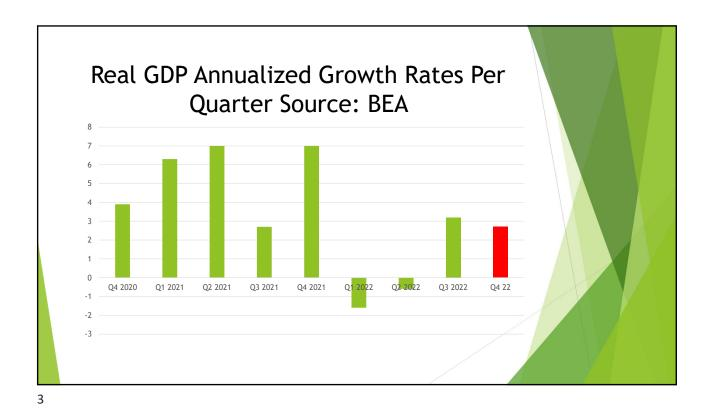
Volcker II, Vladimir, The Virus and SVB

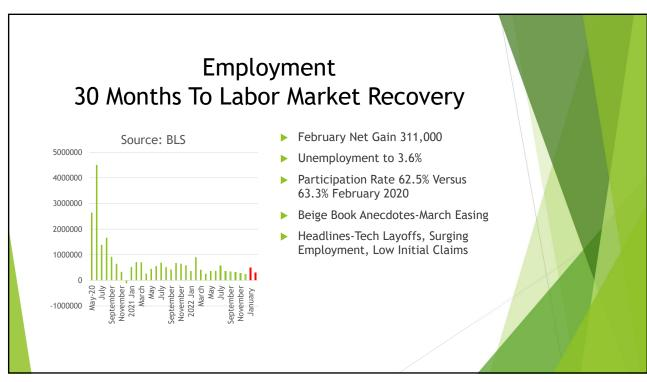
Economic Development Partners Breakfast
March 23,2023
John W. Mitchell

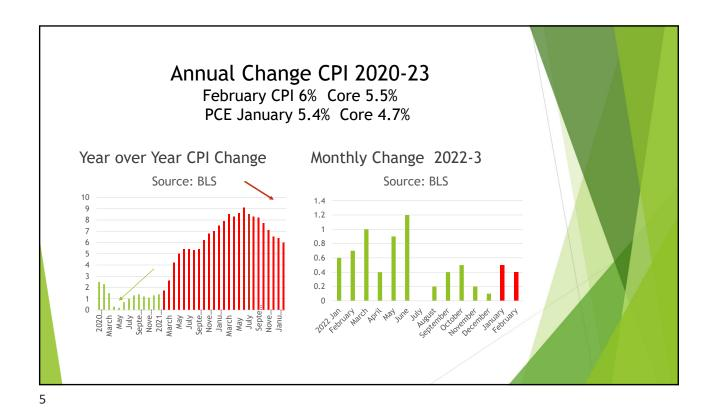
1

March 2023

- ► For Many The Lowest Unemployment Rate and the Highest Inflation Rate of Their Lives in the last 9 Months
- Second Year of War in Europe
- ▶ The Federal Reserve Tightening-Reminiscent of the Early 1980s
- ▶ Policy Changes in Place to Restructure the US Economy
- ▶ Debt Ceiling Collision
- ▶ High Levels of Uncertainty about The Economy's Course
- ▶ Balloons, Silicon Valley Bank, March Madness
- ► Yesterday's Meeting?







The Last Decade The Shock!

FRED Consumer Price lodes for All Urban Consumers: All Rems in U.S. City Average Consumer Price lodes for All Urban Consumers: All Rems Less Food and Energy in U.S. City Average Consumer Price lodes for All Urban Consumers: All Rems Less Food and Energy in U.S. City Average Consumer Price lodes for All Urban Consumers: All Rems Less Food and Energy in U.S. City Average Consumer Price lodes for All Urban Consumers: All Rems Less Food and Energy in U.S. City Average Consumer Price lodes for All Urban Consumers: All Rems Less Food and Energy in U.S. City Average Consumer Price lodes for All Urban Consumers: All Rems Less Food and Energy in U.S. City Average Consumer Price lodes for All Urban Consumers: All Rems Less Food and Energy in U.S. City Average Consumer Price lodes for All Urban Consumers: All Rems Less Food and Energy in U.S. City Average Consumer Price lodes for All Urban Consumers: All Rems Less Food and Energy in U.S. City Average Consumer Price lodes for All Urban Consumers: All Rems Less Food and Energy in U.S. City Average Consumer Price lodes for All Urban Consumers: All Rems Less Food and Energy in U.S. City Average Consumer Price lodes for All Urban Consumers: All Rems Less Food and Energy in U.S. City Average Consumer Price lodes for All Urban Consumers: All Rems Less Food and Energy in U.S. City Average Consumer Price lodes for All Urban Consumers: All Rems Less Food and Energy in U.S. City Average Consumer Price lodes for All Urban Consumers: All Rems Less Food and Energy in U.S. City Average Consumer Price lodes for All Urban Consumers: All Rems Less Food and Energy in U.S. City Average Consumer Price lodes for All Urban Consumers: All Rems Less Food and Energy in U.S. City Average Consumer Price lodes for All Urban Consumers: All Rems Less Food and Energy in U.S. City Average Consumer Price lodes for All Urban Consumers: All Rems Less Food and Energy in U.S. City Average Consumers: All Rems Less Food and Energy in U.S. City Average Consumers: All Rems Less Food an

The Whys A Confluence of Events

- ► Pandemic Supply Impacts-Shut Downs, Supply Chain Interruptions, Demand Shifts (Inability to Respond to Price Changes!)
- ▶ The Long Term Pattern of Weak Goods Prices Ended for a While
- Weather and Plagues like Avian Flu
- Energy Shocks-Pre-War
- ▶ Post February 24th-Invasion-Energy, Food, Metals
- ► Trillions in Stimulus-Omnibus Covid Relief Act \$900 Billion in December 2020, American Rescue Plan \$1.9 Trillion in March 2021, Monetary Ease-Rates and Quantitative Easing

7

The FOMC "overarching focus right now is to bring inflation back down to our 2 percent goal. Price stability is the responsibility of the Federal Reserve and serves as the bedrock of our economy." Powell at Jackson Hole August 2022

The Committee anticipates that ongoing increases in the target range will be appropriate in order to attain a stance of monetary policy that is sufficiently restrictive to return inflation to 2 percent over time. 2/1/23

Then Came SVB!

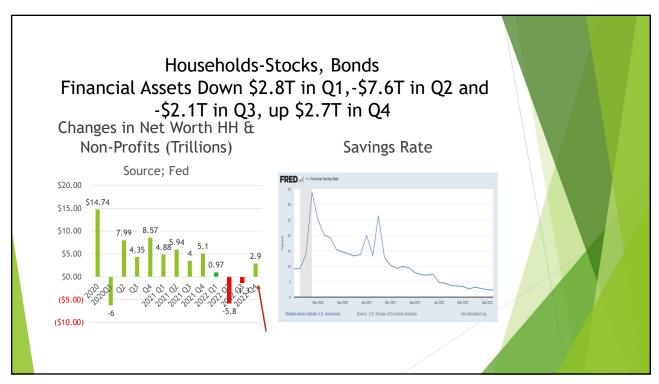
- 8 Rate Increases and End of QE now QT from \$120 Billion Buying per Month to \$95 Billion Run Off
- ▶ Implications-Transmission Mechanisms
 - ▶ Interest Sensitive Spending: Housing, Durables, Credit Cards
 - ► The Credit Channel-Tightens
 - ► The Dollar
 - Asset Prices
 - ▶ This is Paul Volcker Redone



SVB and Aftermath

- ► Failure of Asset/Liability Management
- Risk Free Paper Example
- ▶ Rapid Massive Withdrawals-Had Many Large Depositors-Industry Concentration
- ▶ Very Rapid Before Could Liquidate Assets or Get Capital
- Policy Response To Guarantee All Deposits in SVB and Signature-Bank Term Funding Program to Support Liquidity Needs
- Increased Perceived Risk

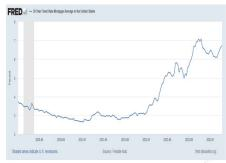
9



The Housing Boom Ends (But Not Like The Last Time!)

- July to August The largest Deceleration in S&P Core Logic Case Shiller History US Home Prices -2.6% -June to July the Second Largest Deceleration, down again in September, October, November and December
- All 20 Cities Down over the Month
- Existing Home Sales Falling 12 Months-Median Home Prices Declining
- Jan-Feb of 2023 Permits down 20.1% YoY



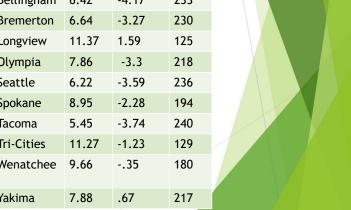


11

WCRER and FHFA House Price Index Q4 22

- WCRER Q4 Data
- Resales Chelan -2.8%, Douglas -9.8% Over the Year State -14.6%
- Median Resale Chelan \$584,400 up 8.4%, Douglas \$442,900 -.9%
- Census Permits Wenatchee 2022 864, 2021 1,000 2020 991

	Year	Quarter	Rank	
WA PO	3.7	-1.82	47	
Bellingham	6.42	-4.17	233	
Bremerton	6.64	-3.27	230	
Longview	11.37	1.59	125	
Olympia	7.86	-3.3	218	
Seattle	6.22	-3.59	236	
Spokane	8.95	-2.28	194	
Tacoma	5.45	-3.74	240	
Tri-Cities	11.27	-1.23	129	
Wenatchee	9.66	35	180	
Yakima	7.88	.67	217	



Fiscal Policy

- In 2020 CARES Act, Omnibus Covid Relief Act (\$900 B in 12/20 and in 2021 the \$1.9 Trillion-American Rescue Plan
- 2021 Infrastructure Bill about \$1 Trillion-\$110 Billion for Roads Bridges, Funds for Public Transit, Rail Improvements, Electric Charging Stations, Broadband Access
- CHIPS Act-2022 Subsidies, Incentives for Semiconductor Production and Government Sponsored Research- New Industrial Policy-Partly Pandemic Legacy
- "Inflation Reduction Act"-Climate Bill, Corporate Tax Increase, IRS, Drug Price Controls, Extend Insurance Subsidies-Restructure The US Economy
- Debt Forgiveness in Courts-\$420 Billion Deficit Increase
- Omnibus Bill Passed \$1.7 Trillion for Fiscal 2023
- ▶ Federal Spending 2019 \$4.45T, 2020 \$6.55T, 2021 \$6.82T , 2022 \$6.27T CBO
- CBO Total Deficits 2023- 2033 \$21.6T
- ▶ Debt Ceiling Reached 1/19/23-Congressional Battle

13

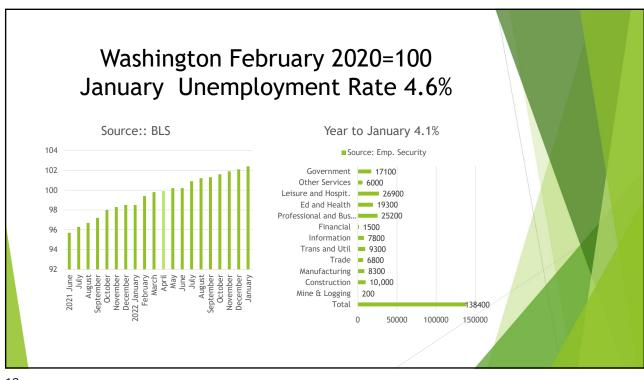
MISTAKES with 20/20 Hindsight

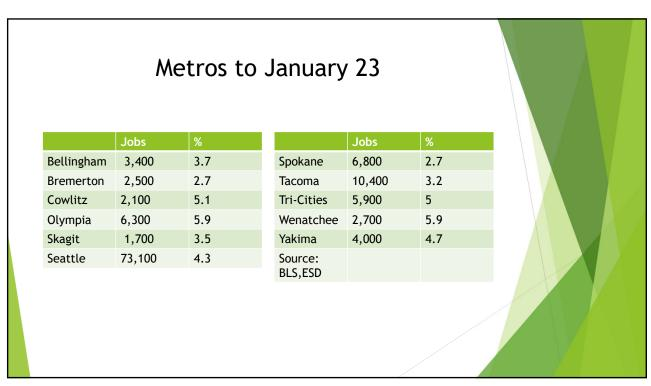
- ▶ Expected More Transitory Elements on the Inflation Side-Supply Chain Fixes
- Missed The Tightness in the Labor Market
- ▶ Should Have Reacted Sooner to Excessive Fiscal/Monetary Stimulus
- Perhaps Lulled by the long period of inflation being below target. August 27, 2020 FAIT Introduced
- Not Enough Attention to the Unwinding of Years of Low Interest Rates

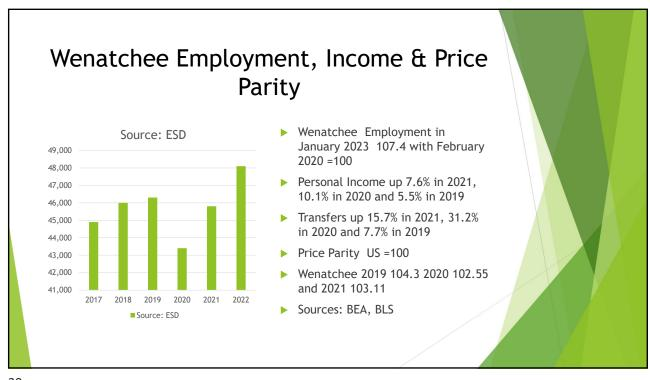
15

Job Growth Update January 2023 Data Year over Year Change - 50 States Up Source: BLS, ASU New Jersey 17 Kentucky 33 Nevada 1 Arkansas 18 lowa 34 Texas 2 Arizona 19 Wyoming 35 Florida 3 Delaware 20 Minnesota 36 Tennessee 4 Pennsylvania 21 Nebraska 37 **WASHINGTON 5** Virginia 22 Michigan 38 Hawaii 6 North Dakota 39 South Carolina 23 Maine 40 New York 7 Missouri 24 Vermont 41 Kansas 8 New Mexico 25 Connecticut 42 Oregon 9 Oklahoma 26 Colorado 43 Utah 27 Georgia 10 Louisiana 44 North Carolina11 Montana 28 Wisconsin 45 New Hampshire 12 Indiana 29 Rhode Island 46 Mississippi 47 California 13 Illinois 30 Ohio 48 Alaska 14 South Dakota 31 Maryland 49 Idaho 15 Alabama 32 West Virginia 50 Massachusetts 16









The Ag Sector Potatoes, Tree Fruits, Grains, Cattle, Dairy, Wine

	2019	2020	2021
Net Farm Income			
WA	3B	2.8B	3.34B
Source: USDA			

- ▶ USDA Expects Farm Income in 2022 to be up 15.5% after a 49.2% Increase in 2021-Lower Income in 2023, but another strong year
- ► Real Farm Income in 2023 expected to be 26.6% above 2002-2021 Average

21

The Changing Population Flows Census

	2018-19	19-20	20-21	21-22	21-22 Growth
Washington	87,231	79,588	16,714	45,041	.6
Idaho	36,988	37,853	56,112	34,719	1.8
California	147	-69,532	-358,662	-113,649	3
Texas	362,230	373,965	326,390	470,708	1.7
Florida	237,130	241,256	238,467	418,754	1.9
Oregon	32,578	25,391	11,506	-16,164	4

Combing Through The Data

- ▶ The Fed has Shifted Gear-8 Rate Increases-Higher Rates Working Through the System-Lags Long and Variable-Public Statements-Not Done Yet
- ▶ Inverted Yield Curve-Short Term Rates above Long Term
- ▶ Supply Chains Improving-Shipping Rates, Availability
- Global Developments: China Relaxing Covid Restrictions-Massive Outbreaks, Europe Coping with Energy Cut Offs, Trade Barriers Rising-IRA, Border Adjustment Carbon Taxes, Buy American
- ► Tight Labor Markets-Initial Claims Still Low
- ► Headline Inflation Falling Since June Peak-January and February Above Expectations
- ▶ Leading Indicators Falling
- ▶ Beige Book-March-softening, inflation slowed, easier to hire
- Chinese Rebound?
- Bank Failure Impact?

23

At Least A Slowdown Most Likely a Recession and Slide into a Different World

- ▶ In 2022 GDP Growth 2.1% Down from 5.9% in 2021 and 0-1.5% in 2023
- CPI Inflation 8% in 2022 Up from 4.7% in 2021 and 3.5-4.5% in 2023
- ▶ Washington in 2022 4.7% Employment Growth and Consensus 23 1.5%
- NABE February Forecast 3.2% Point Difference 5 Highest and Lowest for 2023
 GDP
- ▶ Implications of SVB Failure and Worries-still sorting out- Asset Values, Risk Perception, Watch Labor Market Data, Inflation



Can Inflation be Brought Back down Without a Recession?

- Soft Landers or Now "No Landers"
- ► The Labor Market Strength Moderation of Wage Increases
- ▶ Balance Sheet Strength
- Inflation Moderating-Transitory Forces Pass
- Supply Chains Improving
- Inflation Expectations Anchored
- ► Not a Financial Crisis (?)
- ▶ Fed Pivot

- ► The Hard Landers
- ► Tightening of Monetary Policy Not Over Yet-Lags Long and Variable
- Wage Increases not Consistent with 2% Inflation
- ► Inflation will be Difficult to Restrain-Higher Longer
- Depleting Savings from 20-21, Wealth Hit
- SVB Fallout

25

The Pandemic's Legacy

- ► Labor Force Reduction
- Supply Chain Re-Evaluation-More Inventory, Alternatives, Friend Shoring, Security-Implies Higher Prices-Globalization Shift Out of China to SE Asia, North America
- Demonstrated Alternative-Business Arrangements and Locational Patterns-Hybrid-Distribution Models
- Broken Agreements, Forbearance, Deferrals, Rent Holidays, Payment Suspensions
- Income without Work or Production-Stimmies, Unemployment Comp More Than Earnings, Reduced Work Requirements- Long Term Implications
- ▶ Next Shock? Policy Response
- ► Educational Disruption-Long Lasting-National Assessment Educational Progress

PLUS

- ► Tri-Polar World-Two Run by Dictators-Dealing with Russia and Preparing for China (USNI)-Implies Higher Defense Spending-Co-operation with Allies
- Divided Government
- Aging Population-Slower Labor Force Growth-Not sure we have come to grasp this yet. What combination of goods and services and people will cross borders?

27

Looking Back From The 2030s

- Will the Supply Chain be Able to Respond to New Rules put in Place for EV's and Investment? Dramatic Change from Postwar Stance on Trade Barriers
- Subsidy Wars?
- Drug Industry and Price Controls?
- Industrial Policy Implementation-Union Labor, Limit Stock Buy Backs and Dividends., Child Care, US Iron and Steel- Government Decisions
- Are we throwing away our advantage?
- ▶ How will we cope with aging workforce? Automation/Immigration
- What will the Fed's inflation target be?
- What will Wenatchee have done with its green power?
- ▶ What will you be driving?
- What will the Black Swans have been?